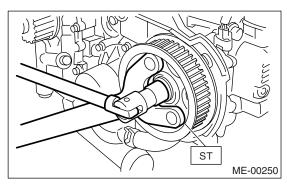
## 16.Cam Sprocket

### A: REMOVAL

#### 1. REMOVAL

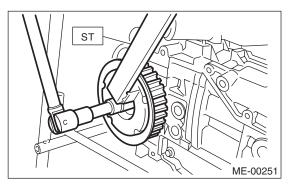
- 1) Remove the V-belt. <Ref. to ME(H4SO)-42, RE-MOVAL, V-belt.>
- 2) Remove the crank pulley. <Ref. to ME(H4SO)-44, REMOVAL, Crank Pulley.>
- 3) Remove the timing belt cover. <Ref. to ME(H4SO)-45, REMOVAL, Timing Belt Cover.>
- 4) Remove the timing belt assembly. <Ref. to ME(H4SO)-46, REMOVAL, Timing Belt Assembly.>
- 5) Remove the camshaft position sensor. <Ref. to FU(H4SO)-27, REMOVAL, Camshaft Position Sensor.>
- 6) Remove the cam sprocket No. 2. To lock the camshaft, use ST.
- ST 18231AA010 CAM SPROCKET WRENCH NOTE:

Also the CAM SPROCKET WRENCH (499207100) can be used.



7) Remove the cam sprocket No. 1. To lock the camshaft, use ST.

ST 499207400 CAM SPROCKET WRENCH



### **B: INSTALLATION**

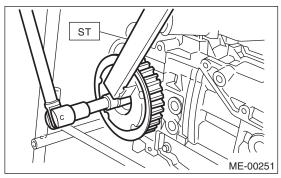
1) Install the cam sprocket No. 1. To lock the camshaft, use ST.

ST 499207400 CAM SPROCKET WRENCH

# Tightening torque: 78 N⋅m (8.0 kgf-m, 57.9 ft-lb)

#### NOTE:

Do not confuse the right and left side cam sprockets during installation. The cam sprocket No. 2 is identified by a projection used to monitor camshaft position sensor.

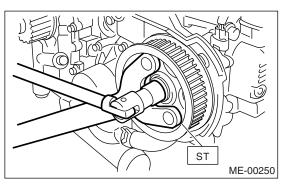


2) Install the cam sprocket No. 2. To lock camshaft, use ST.

ST 18231AA010 CAM SPROCKET WRENCH NOTE:

Also the CAM SPROCKET WRENCH (499207100) can be used.

# Tightening torque: 78 N⋅m (8.0 kgf-m, 57.9 ft-lb)



- 3) Install the camshaft position sensor. <Ref. to FU(H4SO)-27, INSTALLATION, Camshaft Position Sensor.>
- 4) Install the timing belt assembly. <Ref. to ME(H4SO)-47, INSTALLATION, Timing Belt Assembly.>
- 5) Install the timing belt cover. <Ref. to ME(H4SO)-45, INSTALLATION, Timing Belt Cover.>
- 6) Install the crank pulley. <Ref. to ME(H4SO)-44, INSTALLATION, Crank Pulley.>
- 7) Install the V-belt. <Ref. to ME(H4SO)-42, IN-STALLATION, V-belt.>

### **C: INSPECTION**

- 1) Check the sprocket teeth for abnormal wear and scratches.
- 2) Make sure there is no free play between sprock-
- et and key.

  3) Check the cam sprocket notch for sensor for damage and contamination of foreign matter.